DOUBLEPOWER!! CELL

HIGH EFFICACY

NO GLARE

DOUBLEPOWER!! LED LINEAR LIGHT CELL

- Luminous flux efficacy up to 165 lm/W
- Extremely low glare factor
- Various power variations and lighting characteristics
 + combinations
- Designed for complete light rows, various busbar and installation systems
- L80B10 = 80 000 hours
- IP20
- 8 year warranty

doublepower!! industrial lighting | intelligent | efficient

cell

Lighting for commercial, retail, clean logistics and other operations.

Main features

- Its design and lighting characteristics ensure highly uniform illumination and minimum loss beyond the illuminated area
- Luminous flux efficacy up to 165 lm/W at Ta +45°C
- Extremely low glare factor
- Modularity power variations series connection modules (1-8 modules in a row)
- Variability HO and HE designs (see further) and a full series of lighting characteristics and combination options
- L80B10 > 80 000 hours at Ta +45°C
- IP20
- Transparent and opaque cover options
- Special frame available for a significantly lower glare factor
- Connector / through connection / bushing
- Easy and quick installation, available for use with busbar systems


Modularity and variability for maximum luminous efficacy for all of your lighting needs

Doublepower!! luminaire CELL comes in HE (maximum luminous flux efficacy) and HO (maximum flux from light) designs. The luminaire is highly modular given its series connection modules and is available in 8 power variations (1 through 8 modules) for HE and HO designs. A full line of lighting characteristics can be used, each module is equipped with its own optics and it is possible to combine various lighting characteristics within a single luminaire.

Therefore, with doublepower!! CELL lights, you will achieve tailor-made lighting results with maximum efficacy.

Low glare with high luminous efficacy

In spite of its high efficacy (165 Im/W for the HE version and 162 Im/W for the HO version), the doublepower!! CELL luminaire ensures comfort without unpleasant glare. No matter the installation height and any level of lighting, the glare values of the doublepower!! CELL lights is safely below the specified standard values. We achieved the high efficacy and low glare by combining a special design of lights, optic system and illumination area layout.



With a combination of special luminaire designs, optic system and illumination area layout, CELL lights reach a high level of efficacy at a very low glare factor. Transparent and prismatic covers, as well as special screens, are available for reducing the glare factor even more.



doublepower!! s.r.o. Šárka Business Park, Lužná 4 160 00 Praha 6 Telefon +420 222 312 917 info@doublepower.cz www.doublepower.cz DOUBLEPOWER!! CELL

HIGH EFFICACY


NO GLARE



The luminaire comes in variations with connector or bushing.



Versatile suspension and fixation. The luminaire adapts to any installation options and limitations. It can be hung individually or as a continuous row of lights. Also available is a busbar system.



With a uniquely designed aluminium body, low power supply and overall design, all components in the luminaire operate in extreme temperature comfort.



cell

DOUBLEPOWER!! CELL

HIGH EFFICACY

NO GLARE

Sustainability

The lighting solution is economically beneficial only with the long=term assurance of lighting conditions, energy efficiency and overall functionality. Just as with all doublepower!! product lines, the CELL luminaire is also developed and manufactured with a hardline goal of longevity and sustainability.

The basic service life of a doublepower!! CELL luminaire for parameter L80B10 is a minimum of 80 000 hours, for parameter L80B50 even greater than 105 000 hours. All components in the luminaire operate at extreme comfort, deeply below limiting temperature values thanks to the uniquely designed body, low power supply and overall design.

Tailor-made to operation, simple installation

doublepower!! CELL comes with IP20 protection rating and is therefore designed for modest operations in terms of contamination.

In spite of its efficient temperature management, the design of the doublepower!! CELL luminaire is subtle and handling the luminaire is very easy and quick. Versatile suspension and fixation, and variations with connector or bushing demonstrates that the luminaire will adapt to any options and limitations to installation. A solution for local lighting, lighting solution with distribution of independently hung lights based on operating needs, as well as for continuous rows of lights.

We will design a suitable and economical installation solution – where it be busbar system or other hanging systems.

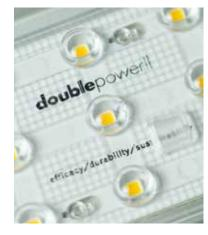
Luminaire dimensions

Florence2 (flat), optics 60°, 90°

model	weight	length	height	width
2x module units		57	7,3	7,8
3x module units		85,5	7,3	7,8
4x module units		114	7,3	7,8
5x module units		142,5	7,3	7,8
6x module units		171	7,3	7,8
7x module units		199,5	7,3	7,8
8x module units		228	7,3	7,8
-				

With screen, 30°, 60°, 90° 0 optics, asymmetric

model	weight	length	height	width
2x module units		58,2	7,3	7,8
3x module units		87,3	7,3	7,8
4x module units		116,4	7,3	7,8
5x module units		145,5	7,3	7,8
6x module units		174,6	7,3	7,8
7x module units		203,7	7,3	7,8
8x module units		232,8	7,3	7,8



The luminaire has high quality LED chips from Samsung with chromatic temperatures of 2700K through 6500K.

NEED ADDITIONAL INFORMATION? JUST CONTACT US. WE'LL BE HAPPY TO GIVE YOU MORE. CALL +420 222 312 917 OR EMAIL US AT **INFO@DOUBLEPOWER.CZ**.



doublepower!! s.r.o. Šárka Business Park, Lužná 4 160 00 Praha 6 Telefon +420 222 312 917 info@doublepower.cz www.doublepower.cz





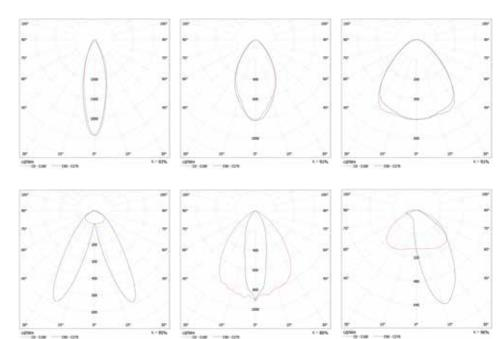
All CELL lights come in variations with 2 to 8 modules.

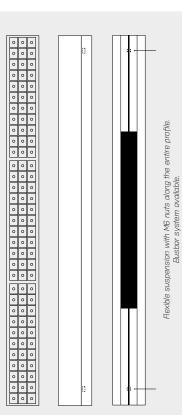
Cell

Specifications

	2 modules	3 modules	4 modules	5 modules	6 modules	7 modules	8 modules		
HE version input power	22,6 W	33,9 W	45,2 W	56,5 W	67,8 W	79,1 W	90,4 W		
HO version input power	26 W	39 W	52 W	65 W	78 W	91 W	104 W		
Luminous flux at 4000K HE	3 726 lm	5 588 lm	7 451 lm	9 314 lm	11 177 lm	13 039 lm	14 902 lm		
Luminous flux at 4000K H0	4 221 lm	6 331 lm	8 441 lm	10 551 lm	12 662 lm	14 772 lm	16 882 lm		
Chip efficiency / HE light	181 lm/W / 165 lm/W								
Chip efficiency / HO light	178 lm/W / 162 lm/W								
Light source	Samsung chip 2700K – 6500K								
Service life	L80B10 = 80 000 hours, L80B50 = 105 000 hours at Ta +45°C								
Front cover	PMMA optics								
Luminaire body	Anodized aluminium profile								
	Highly efficient	Highly efficient heat conduction for optimal light temperature management							
	Low operating temperatures of the light and components								
Rating	IP20								
Operating temperatures	-25°C ~ +50°C								
Optic system and reflectors	Linear optics 60° / 90° / 85°+ 40°, asymmetric and special characteristics								
Miscellaneous	Extremely low glare factor rate = high illumination comfort								
	DALI / DSI control available, option to integrate with doublepower DALI/KNX complex control system								
Manufacturer	doublepower!! s.r.o. Czech Republic								

Lighting characteristics









doublepower!! s.r.o. Šárka Business Park, Lužná 4 160 00 Praha 6 Telefon +420 222 312 917 info@doublepower.cz www.doublepower.cz